



Parents' Meeting Introduction to Read Write Inc.

7 Sandy's Row | London | E1 7HW | 01275 331 230 | ruthmiskin.com

Teach a child to read and keep that child reading and we will change everything.

And I mean everything.

Jeanette Winterson



Assessment

• Every 6 weeks (or sooner if necessary)

Children are assessed on

- Sounds
- Reading real words
- Reading nonsense words
- Speed Reading



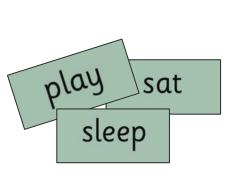
Read Write Inc. Phonics and Fresh Start

- Children learning to read in YR–Y2
- Older children who need to 'catch up' for fluency
- Taught in groups based on their stage of reading



Read Write Inc. Phonics daily lessons





Rend Wo	Read Write	Board Willia	ne Read W7	Rend White	Read Wr	Read W7	Rand With Phonics
Pin it Red Ditt	Mydog Set1 Story atio∎	-		Set 4 Stor	Lost Set 5 St ay		A very dangerous dinosa ur Set 7. Story 12 est cless tiless
Story by Gill Man Historated by Th Series develop	Story by Gill Muston Hustrated by Tim Arc Series developed by	Story by Gill Manton Hastrated by Tim Arc Series developed by	Story by Gill Mur Blustrated by Ta Series develop	Story by Gill Munton Blastrated by Tim Arc Series developed by	staat in tel her Gesterne in tel Series develop	Story by Gill Mari Illustrated by To Series develop	Si any by Gill Massas Bataratad by Tin Acchold Sarras developed by Sach Miskin





One-to-one tutoring – 'keep up, not catch up!'





What is phonics?

Sounds

Graphemes



English alphabetic code

- 44 sounds
- 26 letters
- Over 150+ graphemes (letter combinations)

One of the most complex alphabetic codes in the world.



Speed Sounds Set 1 and Set 2

Consonant sounds – stretchy

f l m n r s v z sh th	ng nk	sh	Z	V	S	r	n	m	l	f
-----------------------	----------	----	---	---	---	---	---	---	---	---

Consonant sounds – bouncy

b	c k	d	g	h	j	р	qu	t	W	Х	y	ch
---	--------	---	---	---	---	---	----	---	---	---	---	----

Vowel sou	unds – bo	ouncy			Vowel so	unds – st	retchy	
٥	е	i	0	u	ay	ee	igh	OW

Vowel sounds – stretchy

00	00	ar	or	air	ir	ou	oy
----	----	----	----	-----	----	----	----



Pure Sounds (ruthmiskin.com)

Sound pronunciation guide





Speed Sounds Set 3


Consonant sounds

consone	int sour	14.5												
f	l	r	n	n		r	S	v		z	s	ı	th	ng
ff	ll	m	ım nı		in rr		SS	ve		ZZ	ti			nk
ph	le	n	ιb	kr	l	wr	se			S	c	i		
							с			se				
							се							
b	с	d	g		h	j	р	qu	t	V	v	Х	y	ch
bb	k	dd	g	'		g	pp	ŀ	tt		/h			tch
	ck			5		ge								
	ch					dge								
/owel so	ounds					·								
a		е		i		0	u	a	y	e	е	iç	gh	ow
	6	ea						a-	e	e-	e	ĺ	-e	<u>о-е</u>
								a	i	ι	J	i	ie	oa
										e	a		i	0
										e	2		y	
00	00) (ır	0	r	air	ir	ou		oy	ir	e	ear	ure
û-e				oc	or	are	ur	ow		oi				
ue				or	e		er							
ew				av	N									

au

Ruth Miskin

Sounds + blending = reading





Fred





Fred Talk routine

- 1. Say the word in sounds as Fred e.g. c-a-t.
- 2. Ask your child to repeat. Can they 'jump-in' with the whole word?
- 3. Say the word in sounds followed by the whole word e.g. c-a-t, cat
- 4. Ask your child to repeat





Fred games and Fred talk throughout the day

Shall we have some -u-n-ch?

What would you like to p-l-ay?

Let's put on your c-oa-t.





Teach spelling using Fred Fingers





'Three with me, four at home'

Accuracy

Fluency

Comprehension

Read and enjoy at home



Reading Fluency

Reading fluency is made up of the following components:

automaticity (rapid word reading without conscious decoding)

accuracy (words read accurately, typically measured as a percentage)

prosody (expressive, phrased reading)



Set 1 sounds – Ditties/Red books – no speed limit

Green – Yellow books – speedy word reading

- Blue 60-70 wpm
- Grey 70-80 wpm

Comprehension group 80-90 wpm



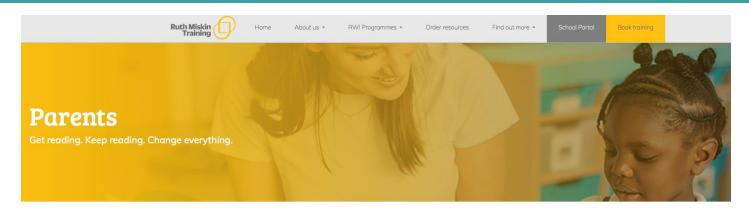
- Day 1 Accuracy speedy sounds, story book green words, story speedy words and red words, story introduction
- Day 2 Accuracy and Fluency partner practice green and red words, first read, teacher read and hold a sentence
- Day 3 Fluency and Expression Second read (no Fred Talk) and hold a sentence
- Day 4 Expression Model voice choice, Third read, Questions to talk about and proof read. HOME

Which books will children bring home?





Free Video Tutorials (ruthmiskin.com)



Read Write Inc. Phonics – information for parents

Our films show how we teach children to read and write with Read Write Inc. Phonics. If your child is in a Read Write Inc. school or if you have bought a parent pack, the films will help you and your child practise

together at home.

If you have a question for us, please get in touch via our Facebook and Twitter pages.





What can I do?

- 1. Use pure sounds, not letter names
- 2. Use Fred Talk to read and spell words
- 3. Listen to your child read their Storybook every day
- 4. Read stories to your child every day



Reading feeds the imagination, it expands horizons and offers new and exciting ways of seeing and making sense of our lives and of the world around us.

Michael Morpurgo



Online resources available

Ruth Miskin Parents' Page: http://www.ruthmiskin.com/en/parents/

Ruth Miskin Facebook: https://www.facebook.com/miskin.education

Free e-books for home reading: http://www.oxfordowl.co.uk/Reading/

